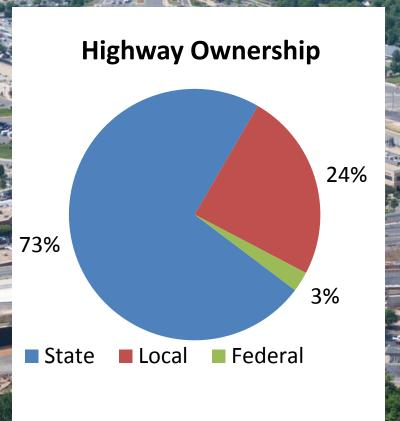


Heavy and Medium Trucks account for about 8% of this Daily VMT





## **Highway Infrastructure**



### **Highway Inventory**

- 1,544 lane miles of Interstate Highways
- 4,450 lane miles of Principal Arterial Roadways
- 3, 884 lane miles of Minor Arterials & Collector Roads

In addition, there are about 25,000 lane miles of Local Streets

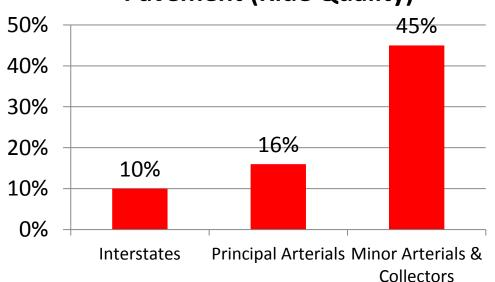




## Highway Pavement Conditions

Only about 78% of daily highway travel is on roads with Good or Acceptable Ride Quality

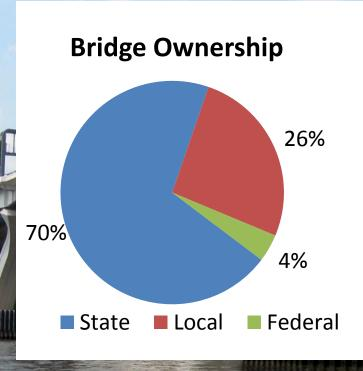
# % of Lane Miles with Deficient Pavement (Ride Quality)







#### **Bridge Infrastructure**



- The are 3,331 Bridges in the Region
- About 1.4 Million Vehicles
   Cross the Potomac and
   Anacostia Bridges each day





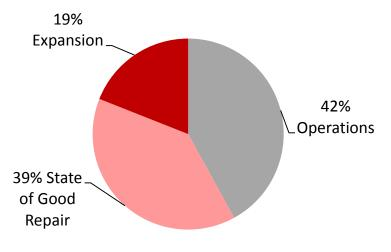
#### **Bridge Conditions** • 176 Bridges or about 5% of all Bridges in the Region have been rated as "Structurally Deficient" # of Structually Deficient **Bridges** Nationally, about 11% of all 80 63 Bridges are rated as 54 60 "Structurally Deficient" 30 40 29 20 0 **Interstates Principal** Minor Local **Arterials** Arterials & **Streets** Collectors





and Bridge Infrastructure

Estimated 2015-2040 Highway & Bridge
Expenditures
= \$100 Billion

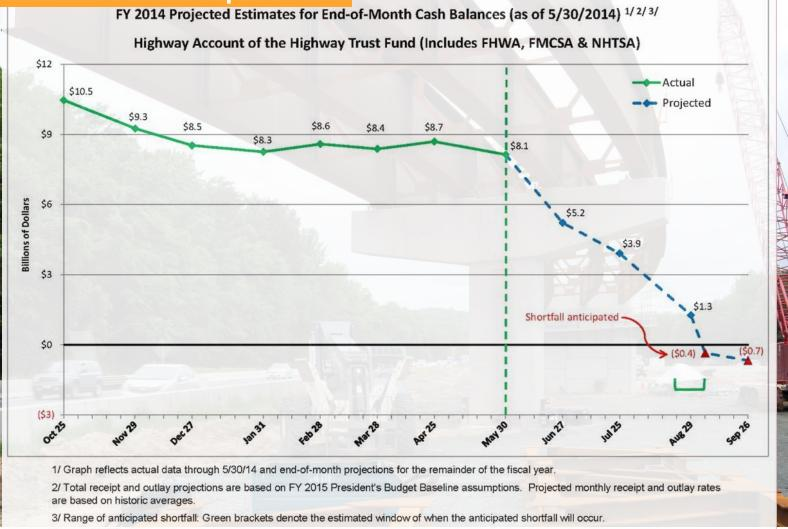








## Highway Trust Fund also in Need of Serious Repair







Source: FHWA

